STEPS TO AID CHECKLIST


Follow The Steps To Apply For Financial Aid

COMPLETE THE FAFSA

- Complete the FAFSA online at <u>fafsa.ed.gov</u> and enter Regent's school code: 030913
- 4-7 business days later, Regent Financial Aid Office will receive a copy
- Next, we will send your User ID and PIN by email



It is recommended you complete the FAFSA at least 6 months prior to the start of classes



FULFILL FINANCIAL AID REQUIREMENTS

- Access your Financial Aid Application by logging into your account. Our easy to follow steps are here.
- The Financial Aid Office will process your documents within 3-5 business days.


Federal student loan borrowers must complete the Entrance Counseling and MPN.

Have you completed them yet? Click here


REVIEW & ACCEPT YOUR AWARDS

Payment Options

- Federal Aid
- RU Funded Aid
- State Grants
- Privately Funded
- Tuition Installment Plan
- Military Benefits



Follow the steps on accepting your award offers <u>here</u>.



COMPLETE SEMESTER CHECK-IN

Log in to <u>my.regent.edu</u> and click on the Semester Check-in banner on your homepage.

- Confirm final course schedule
- View any bookstore credits
- Review final account balance or refund
- Finalize payment arrangement

Financial Aid refunds are disbursed 17 days after the first day of class.





Advising & Financial Aid 757.352.4385 advising@regent.edu finaid@regent.edu

