Annual Fact Book 2017-2018



Dr. Amanda J. Wynn Director of Institutional Research 1000 Regent University Drive Virginia Beach, VA 23464 http://www.regent.edu/ir

About the Institution

Regent University is the nation's academic center for Christian thought and action, with a multitude of on-campus and online programs available worldwide. Our academic standards for both our graduate and undergraduate programs are high and our programs rigorous. But what sets Regent apart is our mission to prepare capable men and women to excel both in mind and spirit. Our students, faculty and administrators share a calling, founded on biblical principles, to make a significant difference in our communities, our cities, our nation and our world.

Leadership and Influence

When Dr. M.G. "Pat" Robertson established the university in 1978, he envisioned a high-caliber institution that would attract a leadership team brimming with superior professional experience and extraordinary academic credentials. In just three decades, that vision is being fulfilled. Distinguished faculty and guest lecturers include John Ashcroft, former U.S. Attorney General; Vern Clark, former Chief of Naval Operations; Steve Forbes, president and CEO of Forbes, Inc. and others.

Regent also exposes students to speakers who are front and center on some of the most important issues of our time. Nationally covered events such as Clash of the Titans®, The Ronald Reagan Symposium and Executive Leadership Series, allow students and the greater community to learn firsthand from major world and national leaders about today's most pressing issues.

The combination of committed leaders and diligent students has produced alumni who occupy strategic positions in a multitude of venues worldwide. They take seriously their call to lead and serve others and excel in their professions, which include Virginia's 71st Governor, Louisiana State Senator, National Middle School Principal of the Year, Hollywood screenwriters, National Milken Educator Award Winner and Assistant Secretary of Labor.

History and Location

The university was founded for the specific purpose of preparing leaders who would not only succeed in their professions, but also advance as Christians equipped to effectively impact their world. In 1977, CBN University was incorporated as a nonprofit educational institution in Virginia Beach, Virginia. In the fall of 1978, 77 students began classes in modest, rented facilities. By October 1989, CBN University had grown from a School of Communication and the Arts to seven professional schools with nearly 800 students. On January 1, 1990, in recognition of this growth, the Board of Trustees voted to change the name of CBN University to Regent University. The university has grown to over 10,000 students earning associate's, bachelor's, master's, and doctoral degrees at our Virginia Beach campus or via online learning.

Academic Schools: Regent University is comprised of eight schools: Business and Leadership; Communication and the Arts; Divinity; Education; Government; Law; Psychology and Counseling; and the College of Arts and Sciences.



Regent's Vision - A Leading Global Christian University

From its inception, Regent University's focus has been on transforming the world. The motto of the school, *Christian Leadership to Change the World*, points to our desire to impact lives across the globe. Regent is accomplishing this vision by consistently delivering excellent, biblically grounded graduate and undergraduate programs both online and on campus in order to prepare Christian leaders for lives of significant purpose and service. With the university's stature as an institution of excellence ever increasing, we humbly but expectantly move to an even higher level of academic quality and global influence.

Mission

Regent University serves as a center of Christian thought and action to provide excellent education through a biblical perspective and global context equipping Christian leaders to change the world.

Vision

Our vision is to be the most influential, Christian, transformational university in the world.

Values

These values are central to Regent and have guided it since its founding: Excellence, Innovation & Integrity



_CHRISTIAN LEADERSHIP TO CHANGE THE WORLD

Accreditations

Regent University (its undergraduate school and graduate schools) is accredited or licensed by, or a member of, the following bodies:

- Regent University is accredited by the Southern Association of Colleges and Schools Commission on Colleges to award associates, baccalaureate, masters, and doctorate degrees. Contact the Commission on Colleges at 1866 Southern Lane, Decatur, Georgia 30033-4097 or call 404.679.4500 for questions about the accreditation of Regent University.
- Council for Higher Education Accreditation (CHEA)
- The American Bar Association (ABA) fully approves the School of Law. The Council of the Section of Legal Accreditation and Admissions to the Bar, 321 N. Clark St., Chicago, IL 60654, 312.988.6738.
- The Council for Accreditation of Counseling and Related Educational Programs (CACREP), a specialized accrediting body recognized by the Council for Higher Education Accreditation (CHEA), has accredited the following programs in the School of Psychology & Counseling: Master of Arts in Clinical Mental Health Counseling, Master of Arts in School Counseling, Master of Arts in Marriage, Couple and Family Counseling, and Ph.D. in Counselor Education & Supervision. Phone: 703.535.5990, Mailing Address: Council for Accreditation of Counseling and Related Educational Programs, 1001 North Fairfax Street, Suite 510, Alexandria, VA 22314.

- The Commission on Accreditation (CoA) of the American Psychological Association (APA), accredits the doctoral program in clinical psychology of the School of Psychology & Counseling. Phone: 202.336.5979, Mailing Address: Office of Program Consultation and Accreditation, 750 First Street, NE, Washington, DC 20002-4242.
- The School of Education's educational leadership and teacher preparation programs and the College of Arts and Science's interdisciplinary studies program are awarded TEAC accreditation by the Inquiry Brief Commission of the Council for the Accreditation of Educator Preparation (CAEP) for a period of seven years, to 12/31/2023. The accreditation does not include individual education courses that these programs offer to P-12 educators for professional development, re-licensure, or other purposes.
- The following business program at Regent University is accredited by the Accreditation Council for Business Schools and Programs (ACBSP): Master of Business Administration.
- The Commission on Accrediting of the Association of Theological Schools in the United States and Canada (ATS) accredits the School of Divinity, and the following degree programs are approved: M.Div., MA in Practical Theology, MTS, D.Min., Ph.D. Approved for a Comprehensive Distance Education Program. The Commission on Accrediting of the Association of Theological Schools in the United States and Canada, 10 Summit Park Drive, Pittsburgh, PA 15275, Phone: 412.788.6505. In June 2016, the ATS Board of Commissioners approved a three-year experimental online Doctor of Ministry

program, permitting online instruction to fulfill residency requirements.

- Regent University's Robertson School of Government is a member of the Network of Schools of Public Policy, Affairs, and Administration (NASPAA).
- Regent University is authorized to operate in the state of Virginia and is exempt from the requirements of certification provided by the **State Council of Higher Education for Virginia (SCHEV)**.

Regent Timeline

The Regent Timeline emphasizes the university's steady growth since those humble beginnings, as well as its commitment to academic excellence. Highlights from the beginning to today include:

1977

The university is incorporated as CBN University, a nonprofit graduate education institution.

1978

Dr. M.G. "Pat" Robertson is officially appointed president of, then,CBN University.Students in the School of Communication & the Arts begin classes in

September.

1980

The first class graduates in May.

The School of Education opens in October. The university dedicates its first building, the Administration Building,

on campus in Virginia Beach.

1982

Ground is broken for the University Library. The School of Business and the School of Divinity open.

1983

Robertson School of Government opens.

1984

The university receives full accreditation from the Southern Association of Colleges and Schools (SACS).

1986

Regent University School of Law opens.

1988

The School of Psychology & Counseling is founded.

1990

The Board of Trustees votes to change the name of CBN University to Regent University.

1995

Regent opens its Washington, D.C., location.

1997

The School of Leadership Studies develops an online M.A. program in Organizational Leadership, marking Regent as a model for online graduate education.

2000

An undergraduate degree-completion program is introduced to give

_CHRISTIAN LEADERSHIP TO CHANGE THE WORLD

working adults opportunities to complete bachelor's degrees in an accelerated format.

2002

The 135,000-square-foot Communication & Performing Arts Center opens as one of the most technologically advanced communication buildings on the East Coast.

2003

The 31,000-square-foot Student Center opens on campus in Virginia Beach, offering a close sense of community.

Regent celebrates 25 years of growth and influence with the kick-off of the Clash of the Titans® debate series.

2007

Regent Law produces the winning team of the American Bar Association's 2007 Negotiation Competition, succeeding Harvard. Regent Commons fully furnished residential apartments open, boasting four floor plans, a laundry room, a fitness center, and other amenities for students.

2008

Regent celebrates its 30th anniversary. The School of Undergraduate Studies launches Regent's first associate degree programs.

2011

Regent Law celebrates its 25th anniversary. Supreme Court Justice Samuel Alito visits campus to commemorate the milestone.

2012

Regent University's Board of Trustees approves the name change of the School of Undergraduate Studies to College of Arts & Sciences. Likewise, the School of Global Leadership & Entrepreneurship is renamed School of Business & Leadership.

2013

The 22,000-square-foot Chapel and connecting 36,000-square-foot Divinity Building open, providing a unifying venue where students, faculty, staff and the community can experience the presence of God as well as classrooms, offices and a welcome center.

2014

Regent opens its first science laboratory to support a new degree in Biophysical Sciences, marking the university's entry into deeper study of the natural and physical sciences.

2015

Regent's 20,000th graduate crosses the stage at Commencement on May 9, 2015. Regent Law's Moot Court program ranks in the Top 10 nationally. Distinguished Professors, Attorney General John Ashcroft and Admiral Vern Clark, mark 10 years of teaching at Regent. The first of five 2016 White House hopefuls, former Florida governor Jeb Bush, speaks at Regent-hosted Presidential Candidate Forums. Ohio Governor John Kasich speaks one month later. Then, over the span of six days in February 2016, three more top contenders for the GOP presidential nomination visited the campus: Donald Trump, Senator Ted Cruz and former Regent trustee Dr. Ben Carson. (Candidates from both parties were given the opportunity to share political ideas and campaign platforms in a balanced, non-debate format. Regent University does not endorse candidates for public office.)

2016

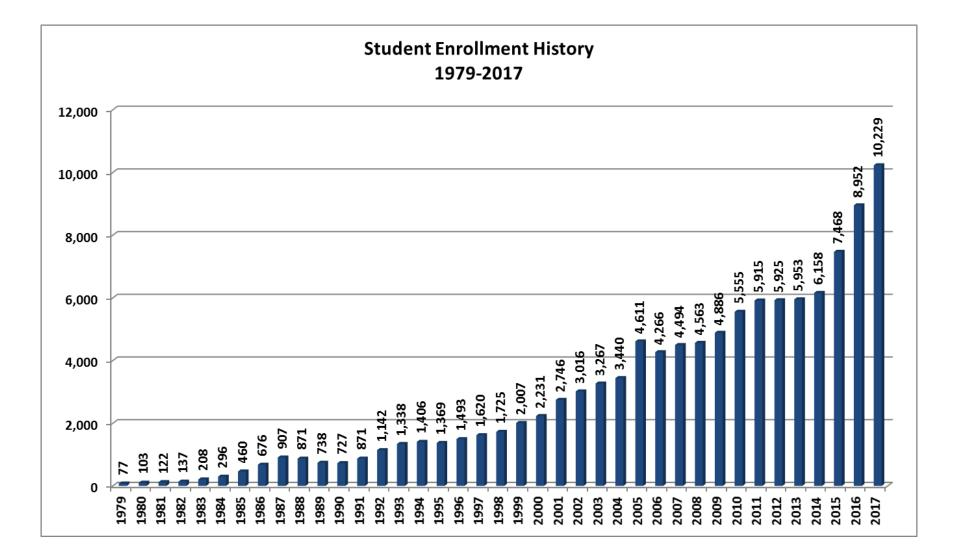
Regent achieves historic enrollment of 8,000 students for its March session. Regent introduces plans for a state-of-the-art Athletic Complex and welcomes its first athletic director and competitive track team.

2017

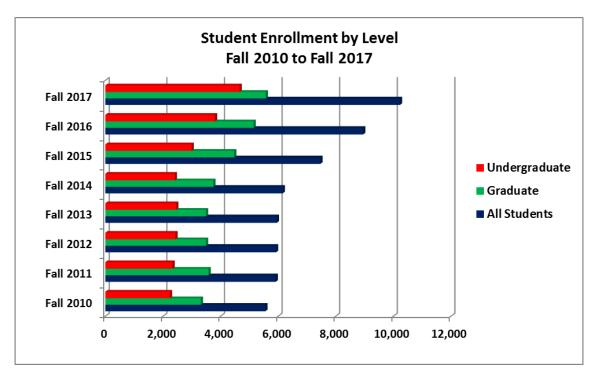
Regent's School of Divinity achieves historic enrollment of 1,000 students for its March session. The university also celebrated its 10,000th student in total enrollment. In a unanimous vote, the Regent University Board of Trustees approves the creation of a new College of Healthcare Sciences to launch in fall 2018.

Regent announces its new team name, Regent Royals, derived from 1 Peter 2:9: "You are a chosen generation, a royal priesthood, a holy nation, His own special people, that you may proclaim the praises of Him who called you out of darkness into His marvelous light."

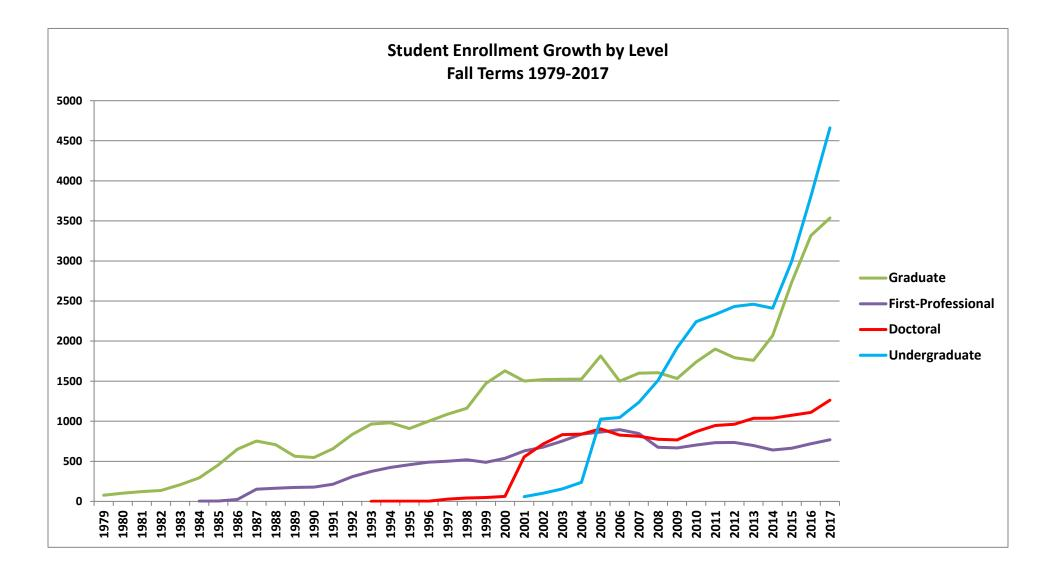
In partnership with Cyberbit, Regent launches a multimillion-dollar state-of-the-art Cyber Range within the Institute for Cybersecurity. This hyper-realistic simulation platform is one of the nation's most powerful platforms offering real-world cyber attack and defense training.



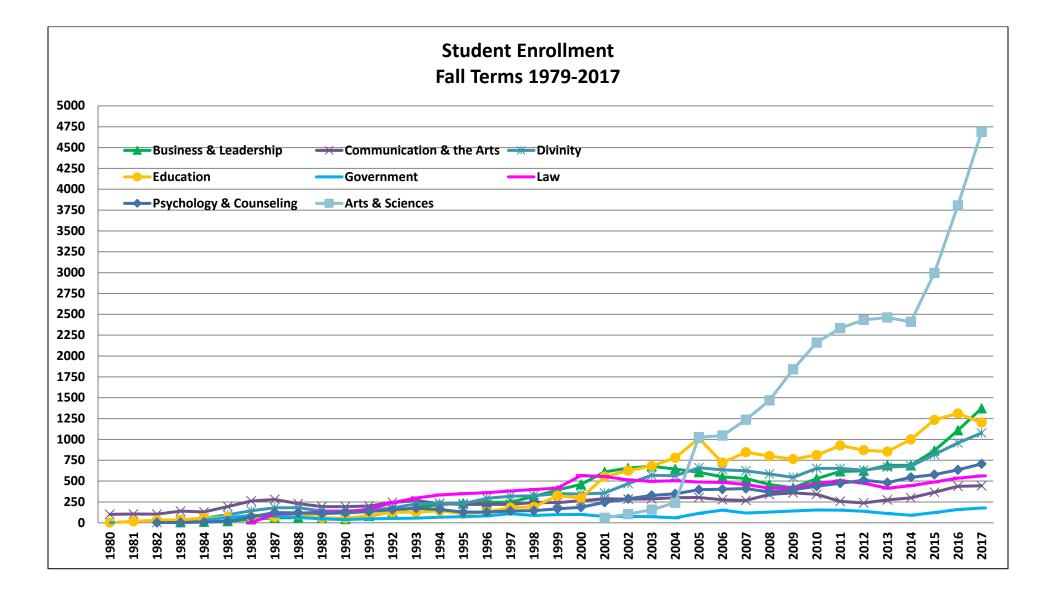
Semester	All Students	Graduate	Undergraduate	
Fall 2010	5,555	3,313	2,242	
Fall 2011	5,915	3,582	2,333	
Fall 2012	5,925	3,492	2,433	
Fall 2013	5,953	3,492	2,461	
Fall 2014	6,158	3,748	2,410	
Fall 2015	7,468	4,473	2,995	
Fall 2016	8,952	5,146	3,806	
Fall 2017	10,229	5,568	4,661	

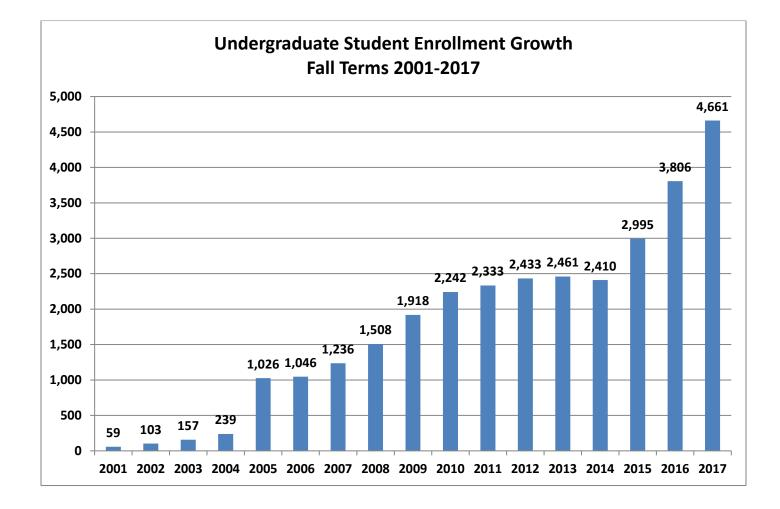


_CHRISTIAN LEADERSHIP TO CHANGE THE WORLD



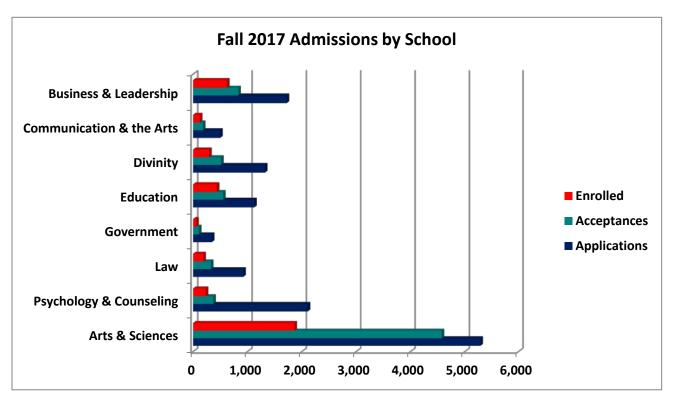
CHRISTIAN LEADERSHIP TO CHANGE THE WORLD UNIVERSITY





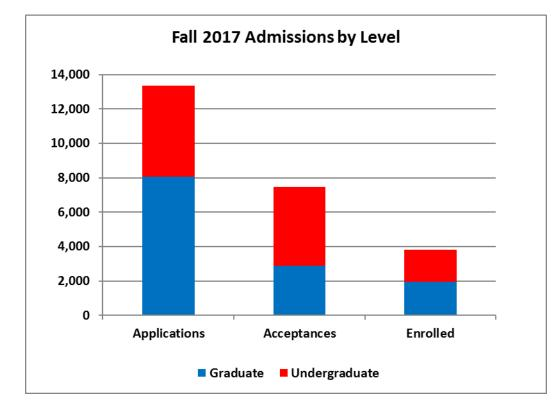
School	Applications	Acceptances	% Applications Accepted	Enrolled	% Accepted Enrolled
Business & Leadership	1721	831	48.3%	624	75.1%
Communication & the Arts	498	180	36.1%	124	68.9%
Divinity	1,321	515	39.0%	295	57.3%
Education	1,125	551	49.0%	436	79.1%
Government	345	107	31.0%	57	53.3%
Law	923	328	35.5%	188	57.3%
Psychology & Counseling	2,109	371	17.6%	233	62.8%
Arts & Sciences	5,290	4,575	86.5%	1,865	40.8%
Total	13,332	7,458	55.9%	3,822	51.2%

Fall 2017 Admissions



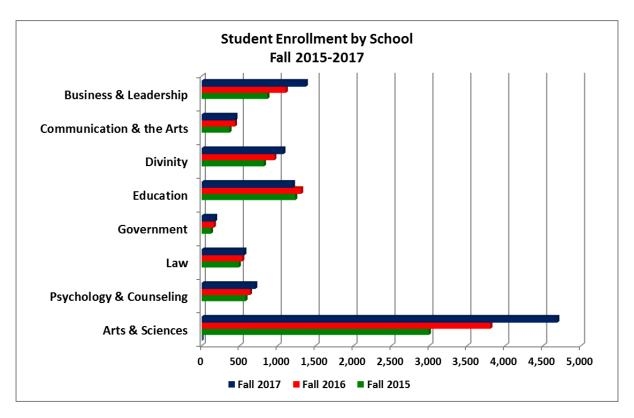
Fall 2017 Admissions by Level

Level	Applications	Acceptances	% Applications Accepted	Enrolled	% Accepted Enrolled
Graduate	8,042	2,883	35.8%	1,957	67.9%
Undergraduate	5,290	4,575	86.5%	1,865	40.8%
Total	13,332	7,458	55.9%	3,822	51.2%

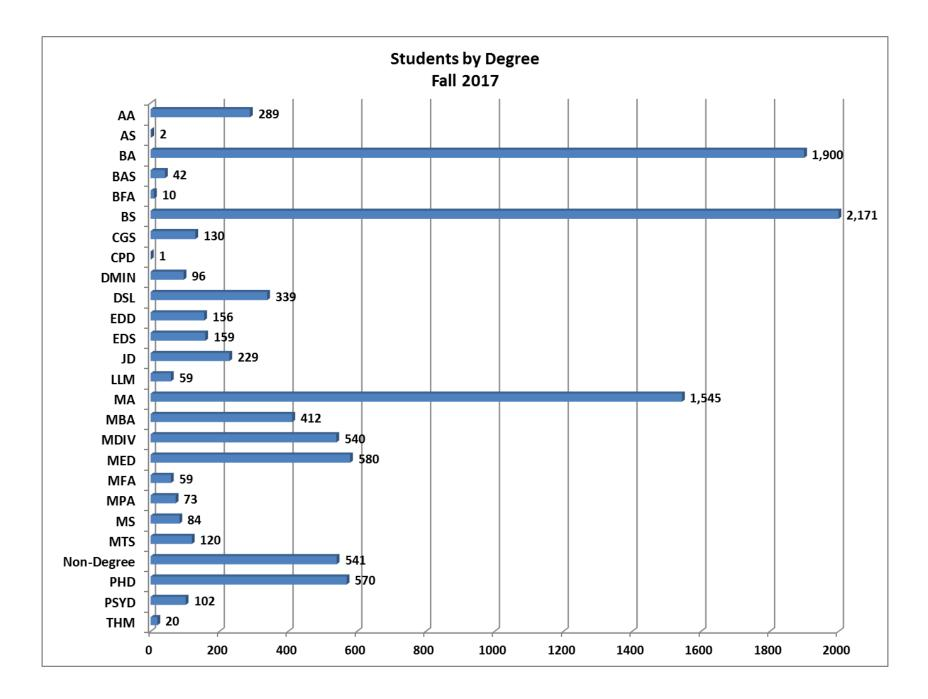


School	Fall 2015	Fall 2016	Fall 2017
Business & Leadership	866	1,109	1,372
Communication & the Arts	366	438	444
Divinity	820	957	1,077
Education	1,233	1,311	1,203
Government	122	160	177
Law	489	535	562
Psychology & Counseling	577	636	706
Arts & Sciences	2,995	3,806	4,688
Total Students	7,468	8,952	10,229

Enrollment Distribution by School

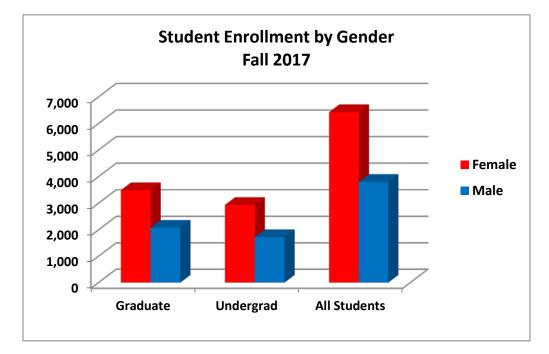


_CHRISTIAN LEADERSHIP TO CHANGE THE WORLD



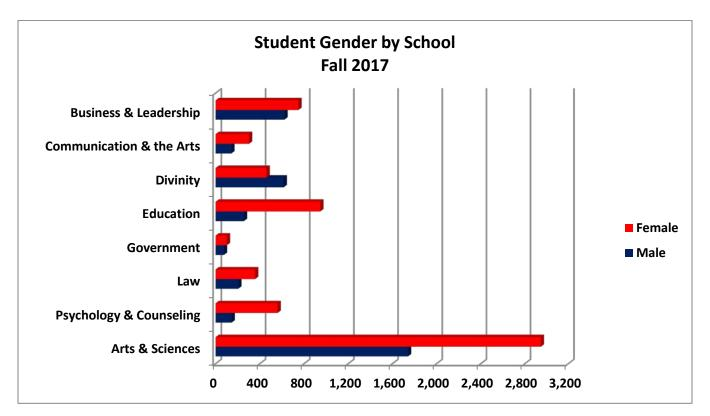
Gender	Graduate	Percentage	Undergrad	Percentage	All Students	Percentage
Female	3,490	62.7%	2,936	63.0%	6,426	62.8%
Male	2,078	37.3%	1,725	37.0%	3,803	37.2%
Total Students	5,568	100.0%	4,661	100.0%	10,229	100.0%

Fall 2017 Student Enrollment by Gender



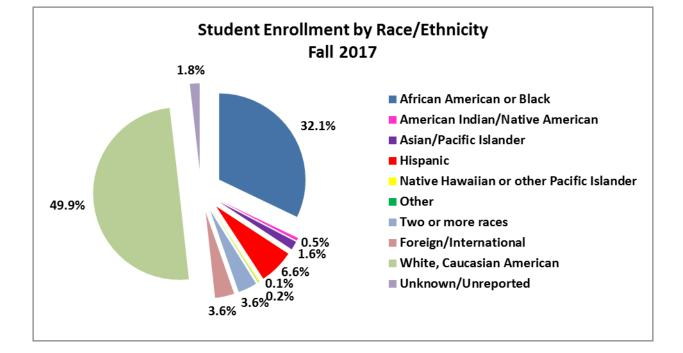
School	Female	Percentage	Male	Percentage	Total
Business & Leadership	749	55%	623	45%	1,372
Communication & the Arts	302	68%	142	32%	444
Divinity	461	43%	616	57%	1,077
Education	947	79%	256	21%	1,203
Government	102	58%	75	42%	177
Law	357	64%	205	36%	562
Psychology & Counseling	561	79%	145	21%	706
Arts & Sciences	2,947	63%	1,741	37%	4,688
Total Students	6,426	63%	3,803	37%	10,229

Fall 2017 Student Gender by School



Race/Ethnicity	Graduate	Percentage	Undergraduate	Percentage	All Students	Percentage
African American or Black	1,954	35.1%	1,330	28.5%	3,284	32.1%
American Indian/Native American	27	0.5%	27	0.6%	54	0.5%
Asian/Pacific Islander	102	1.8%	62	1.3%	164	1.6%
Hispanic	281	5.0%	392	8.4%	673	6.6%
Native Hawaiian or other Pacific Islander	8	0.1%	15	0.3%	23	0.2%
Other	5	0.1%	1	0.0%	6	0.1%
Two or more races	132	2.4%	232	5.0%	364	3.6%
Foreign/International	291	5.2%	78	1.7%	369	3.6%
White, Caucasian American	2,669	47.9%	2,436	52.3%	5,105	49.9%
Unknown/Unreported	99	1.8%	88	1.9%	187	1.8%
Total Students	5,568	100.0%	4,661	100.0%	10,229	100.0%

Fall 2017 Student Enrollment by Race/Ethnicity



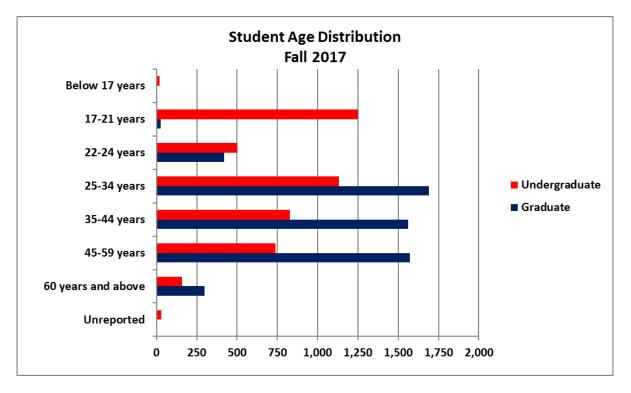
Race/Ethnicity Totals	Business	Communication	Divinity	Education	Government	Law	Psychology	Arts & Sciences	Total
African American or Black	553	124	463	387	47	151	217	1,342	3,284
American Indian/Native American	10	4	1	4	1	3	4	27	54
Asian/Pacific Islander	25	7	17	16	7	13	16	63	164
Hispanic	64	25	56	46	15	44	30	393	673
Native Hawaiian or other Pacific									
Islander	5		1			2		15	23
Other	2	2					1	1	6
Two or more races	29	12	18	22	11	20	17	235	364
Foreign/International	94	17	40	44	3	70	21	80	369
White, Caucasian American	554	244	470	657	91	256	391	2,442	5,105
Unknown/Unreported	36	9	11	27	2	3	9	90	187
Total Students	1,372	444	1,077	1,203	177	562	706	4,688	10,229

Fall 2017 Student Race/Ethnicity by School

Race/Ethnicity Percentages	Business	Communication	Divinity	Education	Government	Law	Psychology	Arts & Sciences
African American or Black	40.3%	27.9%	43.0%	32.2%	26.6%	26.9%	30.7%	28.6%
American Indian/Native American	0.7%	0.9%	0.1%	0.3%	0.6%	0.5%	0.6%	0.6%
Asian/Pacific Islander	1.8%	1.6%	1.6%	1.3%	4.0%	2.3%	2.3%	1.3%
Hispanic	4.7%	5.6%	5.2%	3.8%	8.5%	7.8%	4.2%	8.4%
Native Hawaiian or other Pacific Islander	0.4%		0.1%			0.4%		0.3%
Other	0.1%	0.5%					0.1%	
Two or more races	2.1%	2.7%	1.7%	1.8%	6.2%	3.6%	2.4%	5.0%
Foreign/International	6.9%	3.8%	3.7%	3.7%	1.7%	12.5%	3.0%	1.7%
White, Caucasian American	40.4%	55.0%	43.6%	54.6%	51.4%	45.6%	55.4%	52.1%
Unknown/Unreported	2.6%	2.0%	1.0%	2.2%	1.1%	0.5%	1.3%	1.9%

Age Range	Graduate	Percentage	Undergraduate	Percentage	All Students	Percentage
Below 17 years			20	0.4%	20	0.2%
17-21 years	27	0.5%	1,251	26.8%	1,278	12.5%
22-24 years	420	7.5%	502	10.8%	922	9.0%
25-34 years	1,690	30.4%	1,131	24.3%	2,821	27.6%
35-44 years	1,560	28.0%	829	17.8%	2,389	23.4%
45-59 years	1,573	28.3%	739	15.9%	2,312	22.6%
60 years and above	298	5.4%	158	3.4%	456	4.5%
Unreported			31	0.7%	31	0.3%
Total Students	5,568	100.0%	4,661	100.0%	10,229	100.0%
Average Age	40		32		36	

Fall 2017 Student Age Distribution



Age Range	Business	Communication	Divinity	Education	Government	Law	Psychology	Arts & Sciences	Total
Below 17 years								20	20
17-21 years	7	3	1	4	1	6	5	1,251	1,278
22-24 years	68	49	35	41	24	105	95	505	922
25-34 years	370	165	245	373	78	212	236	1,142	2,821
35-44 years	410	103	311	399	38	117	175	836	2,389
45-59 years	460	100	354	344	29	107	174	744	2,312
60 years and above	57	24	131	42	7	15	21	159	456
Unreported								31	31
Total Students	1,372	444	1,077	1,203	177	562	706	4,688	10,229
Average Age	41	37	44	40	35	35	37	32	36

Fall 2017 Student Age Distribution by School

Age Range	Business	Communication	Divinity	Education	Government	Law	Psychology	Arts & Sciences
Below 17 years								0.4%
17-21 years	0.5%	0.7%	0.1%	0.3%	0.6%	1.1%	0.7%	26.7%
22-24 years	5.0%	11.0%	3.2%	3.4%	13.6%	18.7%	13.5%	10.8%
25-34 years	27.0%	37.2%	22.7%	31.0%	44.1%	37.7%	33.4%	24.4%
35-44 years	29.9%	23.2%	28.9%	33.2%	21.5%	20.8%	24.8%	17.8%
45-59 years	33.5%	22.5%	32.9%	28.6%	16.4%	19.0%	24.6%	15.9%
60 years and above	4.2%	5.4%	12.2%	3.5%	4.0%	2.7%	3.0%	3.4%
Unreported								0.7%

Religious Affiliation	Students	Percentage
African Methodist Episcopal	61	0.60%
Apostolic	79	0.77%
Assemblies of God	298	2.91%
Baptist – General	1,205	11.78%
Charismatic	179	1.75%
Christian & Missionary Alliance	91	0.89%
Christian Ch./Disp. of Christ	165	1.61%
Church of Christ	92	0.90%
Church of God in Christ	88	0.86%
Church of God, Cleveland, TN	48	0.47%
Church of God, Indiana	11	0.11%
Church of the Nazarene	23	0.22%
Churches of the Brethren	6	0.06%
Conservative Jew	2	0.02%
Disciples of Christ	20	0.20%
Episcopal Church	64	0.63%
Evangelical Presbyterian	38	0.37%
Foursquare Gospel Church	35	0.34%
Free Methodist	17	0.17%
Greek Orthodox	15	0.15%
Independent Baptist	44	0.43%

Fall 2017 Students by Religious Affiliation

Religious Affiliation	Students	Percentage
Lutheran	75	0.73%
Mennonite	18	0.18%
Messianic Jew	18	0.18%
Mormon	3	0.03%
Nondenominational	2,143	20.95%
Orthodox Presbyterian	3	0.03%
Other Denomination	244	2.39%
Pentecostal Holiness	62	0.61%
Pentecostal	356	3.48%
Presbyterian Church (USA)	103	1.01%
Protestant	139	1.36%
Quaker (Soc/Friends)	2	0.02%
Reformed Jew	3	0.03%
Reformed Presbyterian	46	0.45%
Roman Catholic	354	3.46%
Seventh Day Adventist	44	0.43%
Southern Baptist	225	2.20%
United Methodist	187	1.83%
Unknown	3,623	35.42%
Total	10,229	100.00%

Regent students represent 39 different religious affiliations.

Application State	Students	Percentage
Alabama	96	0.9%
Alaska	17	0.2%
Arizona	53	0.5%
Arkansas	53	0.5%
California	314	3.1%
Colorado	63	0.6%
Connecticut	61	0.6%
Delaware	64	0.6%
District of Columbia	34	0.3%
Florida	345	3.4%
Georgia	343	3.4%
Hawaii	20	0.2%
Idaho	25	0.2%
Illinois	138	1.3%
Indiana	81	0.8%
lowa	28	0.3%
Kansas	29	0.3%
Kentucky	64	0.6%
Louisiana	81	0.8%
Maine	19	0.2%
Maryland	368	3.6%
Massachusetts	54	0.5%
Michigan	94	0.9%
Minnesota	41	0.4%
Mississippi	81	0.8%
Missouri	104	1.0%
Montana	22	0.2%
Nebraska	22	0.2%

Fall 2017 Student Enrollment by Application Sta	ite
---	-----

Application State	Students	Percentage
Nevada	23	0.2%
New Hampshire	18	0.2%
New Jersey	167	1.6%
New Mexico	26	0.3%
New York	228	2.2%
North Carolina	621	6.1%
North Dakota	6	0.1%
Ohio	180	1.8%
Oklahoma	77	0.8%
Oregon	38	0.4%
Pennsylvania	295	2.9%
Rhode Island	11	0.1%
South Carolina	177	1.7%
South Dakota	12	0.1%
Tennessee	170	1.7%
Texas	498	4.9%
Utah	17	0.2%
Vermont	8	0.1%
Virginia	4,343	42.5%
Washington	88	0.9%
West Virginia	41	0.4%
Wisconsin	48	0.5%
Wyoming	8	0.1%
Armed Forces	27	0.3%
Foreign Country	385	3.8%
Unreported	3	0.0%
Total Students, 50 States	10,229	100.0%

Fall 2017 Student Enrollment by Country

Country	Students
Afghanistan	4
Albania	1
Andorra	1
Anguilla	1
Australia	2
Austria	2
Bahamas	4
Bahrain	1
Belgium	1
Belize	1
Bermuda	2
Brazil	5
Cambodia	1
Cameroon	3
Canada	19
Caribbean Islands	1
China	16
Colombia	6
Coral Sea Islands	1
Costa Rica	1
Cote D'ivoire (Ivory Coast)	2
Czech Republic	1
Dominican Republic	2
Ecuador	1
Egypt	1

Country	Students
Ethiopia	3
France	2
Germany	10
Ghana	8
Grenada	1
Guam	6
Guatemala	2
Haiti	1
Honduras	1
Hong Kong	1
India	34
Indonesia	3
Iran	1
Iraq	1
Ireland	1
Israel	2
Italy	3
Jamaica	3 5
Japan	5 2
Jordan	2
Kenya	5
Lebanon	1
Liberia	2
Malawi	3
Malaysia	4

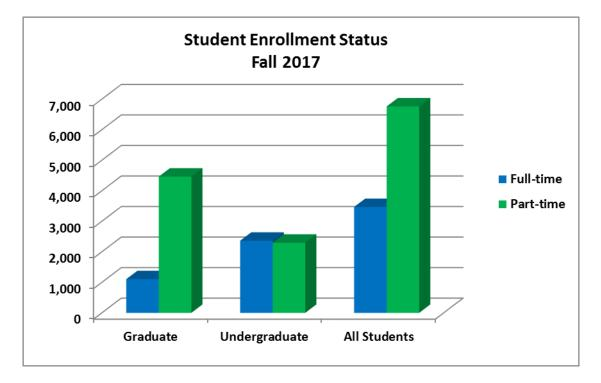
Country	Students
Mexico	6
Mongolia	1
Mozambique	1
Netherlands	1
Nigeria	15
North Korea	1
Norway	3
Paraguay	1
Peru	1
Philippines	6
Puerto Rico	11
Republic of Congo	1
Romania	3
Russia	5
Rwanda	1
Samoa	1
Saudi Arabia	1
Sierra Leone	1
Singapore	10
South Africa	15
South Korea	62
Sudan	1
Switzerland	2
Taiwan	5
Tanzania	3

Country	Students
Thailand	1
Тодо	2
Trinidad & Tobago	1
Turkey	3
Uganda	7
Ukraine	4
United Arab Emirates	1
United Kingdom	4
Venezuela	1
Viet Nam	3
Virgin Islands	6
Zambia	2
Zimbabwe	5
Total	385

All Students Represent a **Total of 89 Countries**

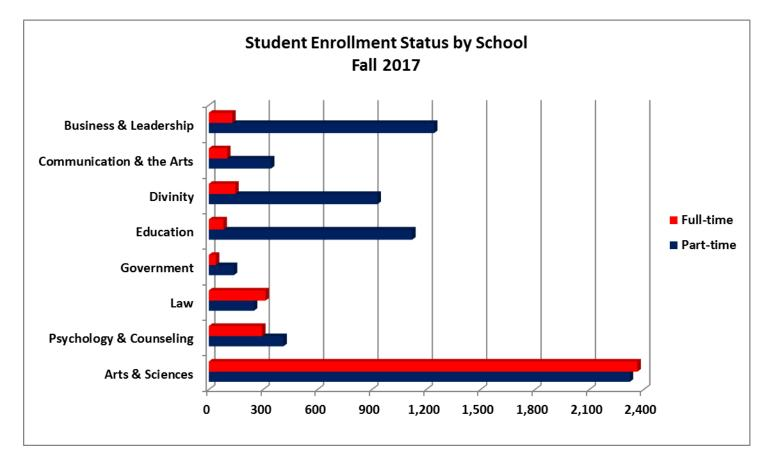
FT/PT Status	Graduate	Percentage	Undergraduate	Percentage	All Students	Percentage
Full-time	1,104	19.8%	2,364	50.7%	3,468	33.9%
Part-time	4,464	80.2%	2,297	49.3%	6,761	66.1%
Total Students	5,568	100.0%	4,661	100.0%	10,229	100.0%

Fall 2017 Student Full-time and Part-time Status



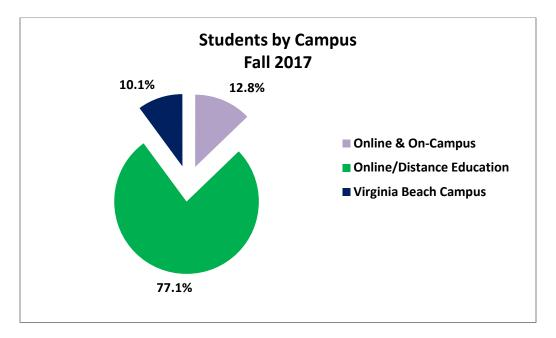
FT/PT Status	Business	Communication	Divinity	Education	Government	Law	Psychology	Undergraduate	Total
Full-time	129	101	146	81	39	313	294	2,365	3,468
Part-time	1,243	343	931	1,122	138	249	412	2,323	6,761
Total Students	1,372	444	1,077	1,203	177	562	706	4,688	10,229

Fall 2017 Student Full-time and Part-time Status by School



Campus	Graduate	Percentage	Undergraduate	Percentage	Total Students	Percentage
Online & On-Campus	631	11.3%	679	14.6%	1,310	12.8%
Online/Distance Education	4,542	81.6%	3,344	71.7%	7,886	77.1%
Virginia Beach Campus	395	7.1%	638	13.7%	1,033	10.1%
Total Students	5,568	100.0%	4,661	100.0%	10,229	100.0%

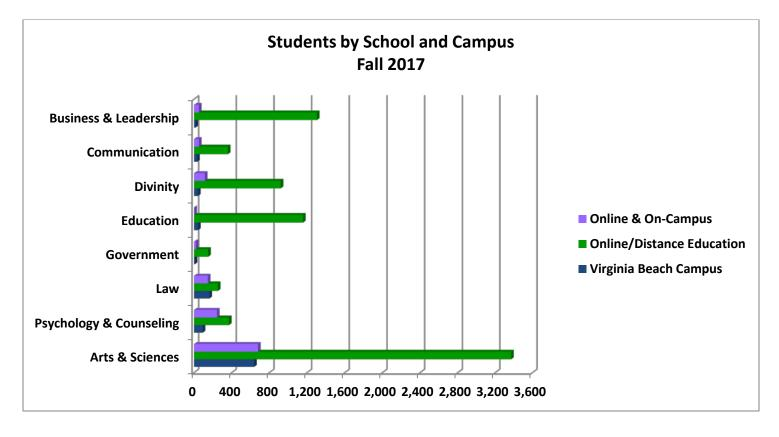
Fall 2017 Students by Level and Campus



CHRISTIAN LEADERSHIP TO CHANGE THE WORLD UNIVERSITY

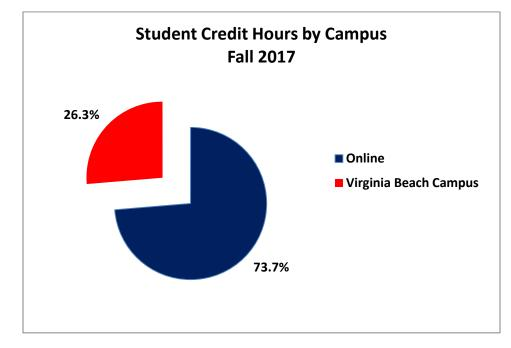
Campus	Business	Communication	Divinity	Education	Government	Law	Psychology	Arts & Sciences	Total	Percent
Online & On-Campus	52	52	115	3	20	146	243	679	1,310	12.8%
Online/Distance Education	1,305	359	920	1,157	150	253	371	3,371	7,886	77.1%
Virginia Beach Campus	15	33	42	43	7	163	92	638	1,033	10.1%
Total Students	1,372	444	1,077	1,203	177	562	706	4,688	10,229	100.0%

Fall 2017 Students by School and Campus



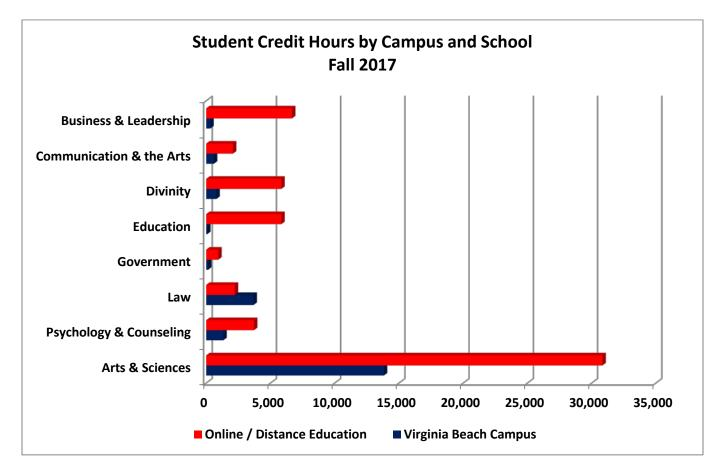
Campus	Graduate	Percentage	Undergraduate	Percentage	All Students	Percentage
Online	27,494	79.8%	30,686	68.9%	58,180	73.7%
Virginia Beach Campus	6,946	20.2%	13,832	31.1%	20,778	26.3%
Total Credit Hours	34,440	100.0%	44,518	100.0%	78,958	100.0%

Fall 2017 Student Credit Hours by Campus



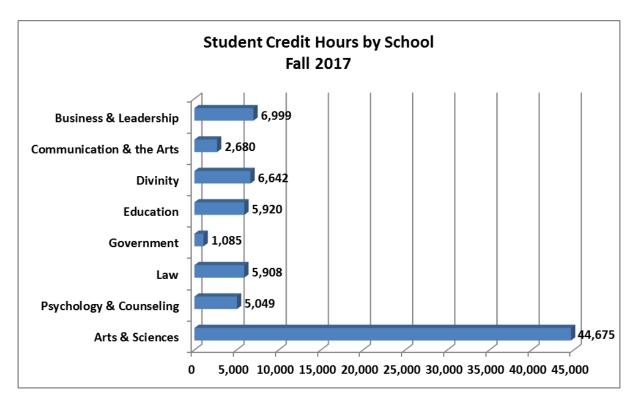
Campus	Business	Communication	Divinity	Education	Government	Law	Psychology	Arts & Sciences	Total
Online	6,678	2,080	5,849	5,848	940	2,224	3,718	30,843	58,180
Virginia Beach Campus	321	600	793	72	145	3,684	1,331	13,832	20,778
Total Credit Hours	6,999	2,680	6,642	5,920	1,085	5,908	5,049	44,675	78,958

Fall 2017 Student Credit Hours by Campus and School

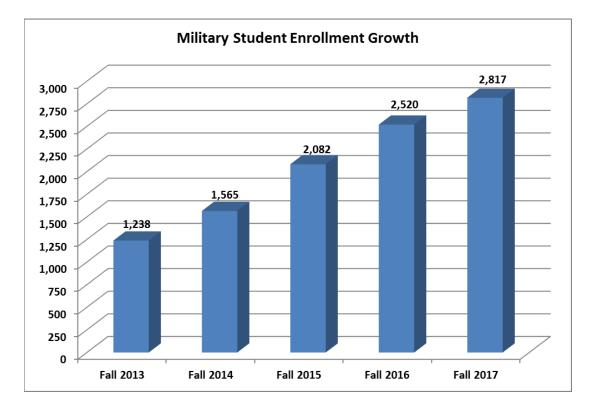


School	Student Credit Hours	Percentages
Business & Leadership	6,999	8.9%
Communication & the Arts	2,680	3.4%
Divinity	6,642	8.4%
Education	5,920	7.5%
Government	1,085	1.4%
Law	5,908	7.5%
Psychology & Counseling	5,049	6.4%
Arts & Sciences	44,675	56.6%
Total Credit Hours	78,958	100.0%

Fall 2017 Student Credit Hours by School



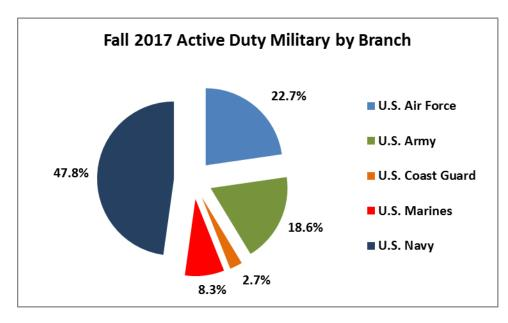
Fall 2017 Military Student Enrollment



Military Classification	Fall 2017	Percentage	
Active Duty	339	12.0%	
Military Dependent	426	15.1%	
Military Spouse	494	17.5%	
National Guard	60	2.1%	
ROTC	8	0.3%	
Reserve	98	3.5%	
Veterans	1124	39.9%	
Unreported	268	9.5%	
Total Military	2,817	100.0%	

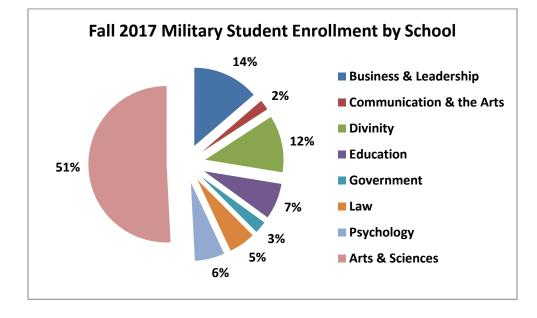
Active Duty by Branch	Fall 2017	Percentage	
U.S. Air Force	77	22.7%	
U.S. Army	63	18.6%	
U.S. Coast Guard	9	2.7%	
U.S. Marines	28	8.3%	
U.S. Navy	162	47.8%	
Total Active Duty	339	100.0%	

Fall 2017 Active Duty Military by Branch



School	Fall 2017	Percentage
Business & Leadership	385	13.7%
Communication & the Arts	60	2.1%
Divinity	332	11.8%
Education	209	7.4%
Government	71	2.5%
Law	155	5.5%
Psychology	174	6.2%
Arts & Sciences	1431	50.8%
Total Military	2,817	100.0%

Fall 2017 Military Student Enrollment by School



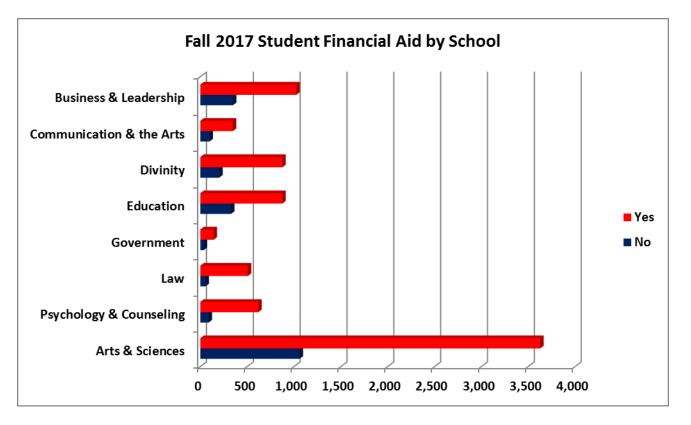
2017-2018 Tuition and Fees by School

School	Degree	Cost per Credit Hour	
Business & Leadership	MA / MBA	\$650	
	DSL / Ph.D.	\$995	
Communication & the Arts	MA / MFA	\$650	
	MFA - Acting	\$895	
	Ph.D.	\$885	
Divinity	MA / M.Div. / MTS /Th.M.	\$495	
	D.Min.	\$595	
	Ph.D.	\$650	
Education	M.Ed.		
	Ed.S.	\$715	
	Ed.D. / Ph.D.	\$775	
School of Government	MA / MPA	\$650	
School of Law	D	\$1,140	
	MA / LLM	\$650	
School of Psychology & Counseling	MA HSC	\$595	
	MA Counseling	\$710	
	MS	\$650	
	Ph.D. / Psy.D.	\$790	
College of Arts & Sciences			
Non-Block Tuition / 8-week format	AA / AS / BA / BAS / BFA / BS	\$395	
Block Tuition Students (if under 12 or over 18 credit hours)	AA / AS / BA / BAS / BFA / BS	\$555	

Student Fees (Graduate & Undergraduate)	Cost per Semester
Technology Fee	\$300
Parking Fee (On Campus)	\$100
Council of Graduate Students Fee (On Campus, Fall & Spring)	\$15
CAS Support Fee	\$19
CAS Student Activity Fee	\$100

Financial Aid	Business	Communication	Divinity	Education	Government	Law	Psychology	CAS	Total	Percentage
Yes	1,024	346	875	875	141	507	618	3,628	8,014	78.3%
No	348	98	202	328	36	55	88	1,060	2,215	21.7%
Total Students	1,372	444	1,077	1,203	177	562	706	4,688	10,229	100.0%

Fall 2017 Student Financial Aid by School



Fall 2017 Student-to-Faculty Ratios by School

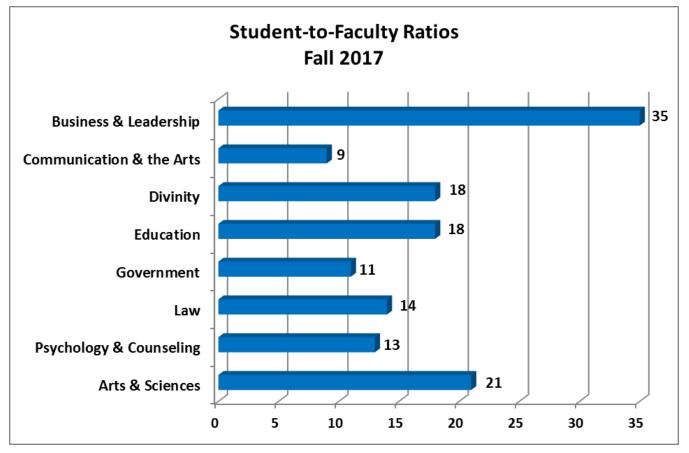
Fall 2017	Business	Communication	Divinity	Education	Government	Law	Psychology	Graduate
Student FTE	778	298	696	658	121	621	561	3,733
Faculty (FT + 1/3 PT)	22	33	38	37	11	44	44	229
Student-to-Faculty Ratio	35 to 1	9 to 1	18 to 1	18 to 1	11 to 1	14 to 1	13 to 1	16 to 1

FTE = 9 hours Graduate, 10 hours First Professional

Graduate Student-to-Faculty Ratio = Student FTE / Faculty (Full-time + 1/3 Part-time)

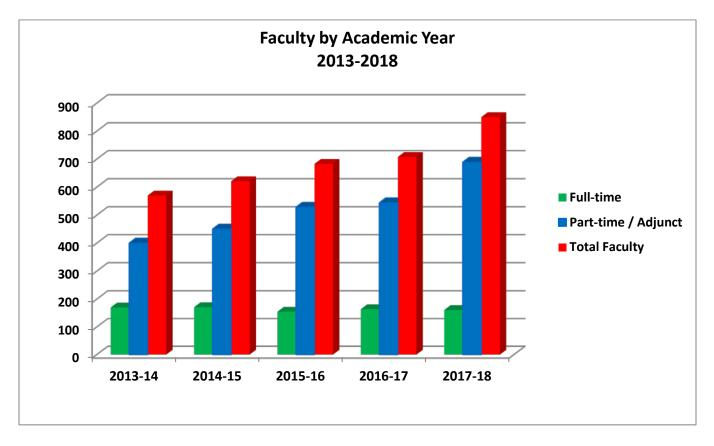
Undergraduate Student-to-Faculty Ratio = Students (Full-time + 1/3 Part-time) / Faculty (Full-time + 1/3 Part-time)





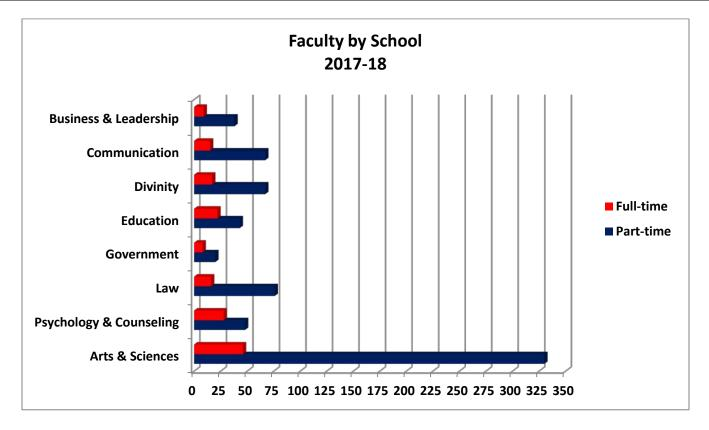
Faculty by Academic Year

Faculty	2013-14	2014-15	2015-16	2016-17	2017-18
Full-time	170	171	155	164	161
Part-time / Adjunct	400	450	528	544	689
Total Faculty	570	621	683	708	850



2017-18 Faculty by School

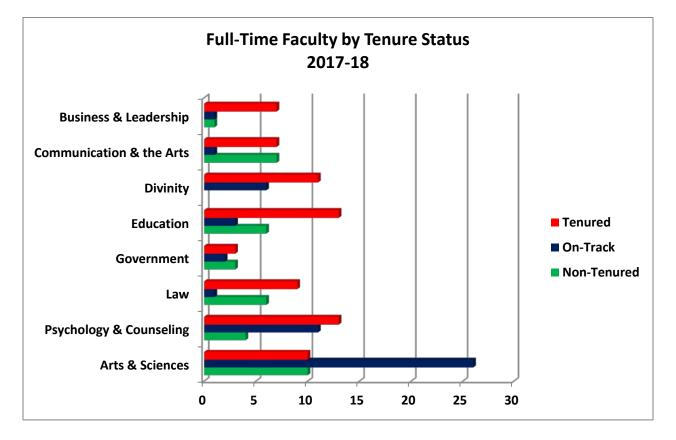
Faculty by School	Business	Communication	Divinity	Education	Government	Law	Psychology	Arts & Sciences	Total	Percentage
Full-time	9	15	17	22	8	16	28	46	161	18.9%
Part-time	38	67	67	43	20	76	48	330	689	81.1%
Total Faculty	47	82	84	65	28	92	76	376	850	100.0%



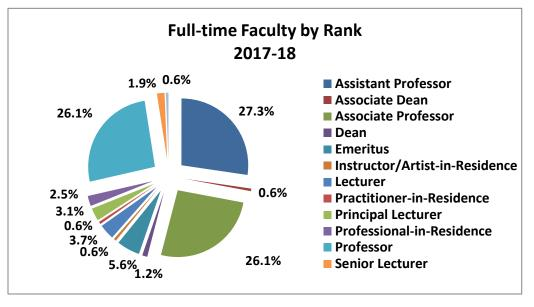
_CHRISTIAN LEADERSHIP TO CHANGE THE WORLD **PREGENT**_UNIVERSITY_

2017-18 Full-time Faculty by Tenure Status

Tenure Status	Business	Communication	Divinity	Education	Government	Law	Psychology	Arts & Sciences	Total	Percentage
Tenured	7	7	11	13	3	9	13	10	73	45.3%
On-Track	1	1	6	3	2	1	11	26	51	31.7%
Non-Tenured	1	7		6	3	6	4	10	37	23.0%
Total Full-time Faculty	9	15	17	22	8	16	28	46	161	100.0%

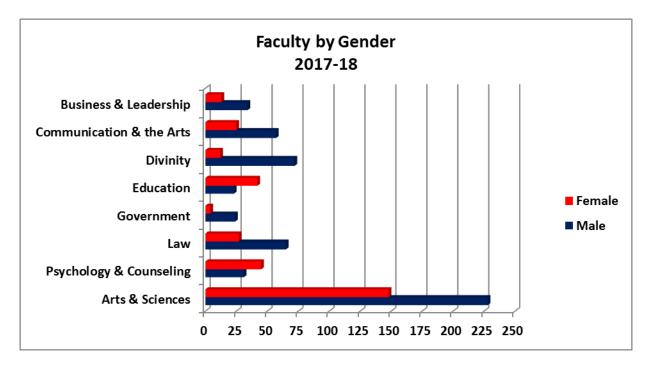


Faculty Rank	Business	Communication	Divinity	Education	Government	Law	Psychology	Arts & Sciences	Total	%
Assistant Professor	1	1	3	5	2	1	10	21	44	27.3%
Associate Dean						1			1	0.6%
Associate Professor		2	10	5	1	3	9	12	42	26.1%
Dean					1			1	2	1.2%
Emeritus		3		1	3		1	1	9	5.6%
Instructor/Artist-in-Residence		1							1	0.6%
Lecturer	1					1	1	3	6	3.7%
Practitioner-in-Residence				1					1	0.6%
Principal Lecturer						2	1	2	5	3.1%
Professional-in-Residence		3						1	4	2.5%
Professor	7	5	4	10	1	7	5	3	42	26.1%
Senior Lecturer						1	1	1	3	1.9%
Visiting Assistant Professor								1	1	0.6%
Total Full-time Faculty	9	15	17	22	8	16	28	46	161	100.0%



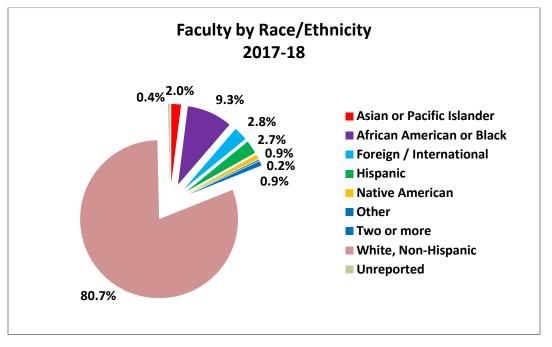
2017-18 Faculty by Gender

Gender	Business	Communication	Divinity	Education	Government	Law	Psychology	Arts & Sciences	Total	Percentage
Female	13	25	12	42	4	27	45	148	316	37.2%
Male	34	57	72	23	24	65	31	228	534	62.8%
Total Faculty	47	82	84	65	28	92	76	376	850	100.0%



Race/Ethnicity	Business	Communication	Divinity	Education	Government	Law	Psychology	Arts & Sciences	Total	%
Asian or Pacific Islander	1	2	2	1		1	2	8	17	2.0%
African American or Black	3	3	7	10	1	3	11	41	79	9.3%
Foreign / International	4		5	1	2	1	3	8	24	2.8%
Hispanic	2	2	3	2	1	2		11	23	2.7%
Native American		1	1	1		1		4	8	0.9%
Other					1			1	2	0.2%
Two or more races		2		1		1	3	1	8	0.9%
White, Non-Hispanic	37	72	66	49	23	82	56	301	686	80.7%
Unreported						1	1	1	3	0.4%
Total Faculty	47	82	84	65	28	92	76	376	850	100.0%

2017-18 Faculty by Race/Ethnicity



Regent University Facilities

Regent University's Virginia Beach Campus sits on 70 acres of immaculately maintained grounds that complement the Georgian architecture of its buildings which are historic in design yet incorporate the latest educational technology.

The University Library, with access to over 593,000 microforms and 25,500 audiovisual items offers numerous online



subscription services and resources, providing a nearly limitless research environment. The building also houses Regent Law Library, administrative offices, student computer labs, the university's copy services center and mail services.

 Robertson Hall is equipped with the latest technology in audio/video equipment and cameras for simultaneous broadcasting. The 132,000-



square-foot building also boasts a 380-seat moot court/city

council chamber and several classrooms. The building houses the schools of Government, Law and the College of Arts & Sciences.

• The Communication & Performing Arts Center, home for the School of Communication & the Arts, is a 135,000-

square-foot building that features a 700+ seat theatre. The center also houses a 200-seat experimental theatre, cinematelevision production studio,



film sound stage, screening theaters, technical studios, classrooms and teaching labs. A back lot area offers space for sets for indoor and outdoor filming.

• The Student Center is a 31,000-square-foot facility housing student organization offices, The Ordinary dining facility, a computer lab, a



student lounge and meeting rooms.

_CHRISTIAN LEADERSHIP TO CHANGE THE WORLD

- The Founders Inn and Spa, located adjacent to the university campus, hosts a number of university events.
- The university also includes the Administration Building, utilized for the School of Education and administrative offices; and the Classroom Building, utilized for the schools Business & Leadership and Psychology & Counseling.



 The Chapel & Divinity Building are the centerpiece of campus life, providing a unifying venue where people can experience the presence of God. The Chapel features a 1,000seat sanctuary for services, convocations, commencements, weddings and baptisms, as well as for individual reflection and prayer. A smaller prayer room is open around the clock for prayer, Bible studies and devotions. Connected to the Chapel by a covered walkway, the Divinity Building houses the Welcome Center, equipped to provide prospective students with admissions guidance, facilitate campus tours, and answer visitor inquiries. Classrooms, meeting spaces, academic advisors, and offices for the School of Divinity are also here.



• Student Housing

Regent Village—Open to graduate students with families, Regent Village consists of more than 200 two- and threebedroom apartments located less than one mile from campus. Regent Commons—Open to undergraduate and graduate students without children. This facility is located on-campus and provides a wide range of apartment styles.



_CHRISTIAN LEADERSHIP TO CHANGE THE WORLD UNIVERSITY

Student Organizations

- Alpha Phi Omega (Service Fraternity)
- Alternative Dispute Resolution Board
- American Association of Christian Counselors
- Animation & VFX Society
- Asian Pacific American Law Students Association
- Association of Black Psychologists
- Anthanasius Forum
- Black Law Students Association
- Business Law Society
- Christian Association for Psychological Studies
- Christian Legal Society
- Christians United for Israel
- Christ for India
- College Student Leadership Board
- Council of Graduate Students
- Dance Club
- Docuministry Club
- Enactus
- Federalist Society

- First Edition
- Hispanic Law Student Association
- Intellectual Property and Entertainment Law Society
- International City/County Management Association
- International Justice Mission
- International Law Society
- International Student Organization
- INNOLAB
- Intramural Sports Board
- Journal of Global Justice & Public Policy
- Law Review
- Law Wives Association
- Mac and Cheese
- Moot Court Board
- Newman Club
- Political Philosophy Society
- Pre-Law Society
- Psychology Club
- Public Interest Legal Advocates of Regent

_CHRISTIAN LEADERSHIP TO CHANGE THE WORLD PREGENT

- Second Glance
- Student Activities Board
- Student Alumni Ambassadors
- Student Animal Legal Defense Fund
- Student Bar Association
- Student Veterans Alliance
- Students for Life
- Surf Club

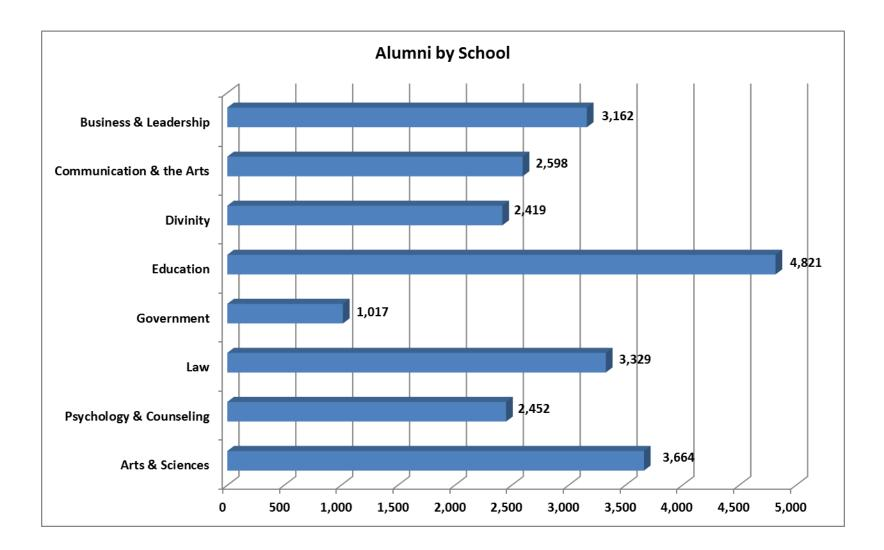
Academic Honor Societies

- Alpha Phi Sigma (Criminal Justice)
- Chi Sigma Iota (Counseling)
- Lambda Pi Eta (Communications)
- Phi Alpha Delta International (Law)
- Pi Sigma Alpha (Political Science)
- Psi Chi (Psychology)
- Sigma Beta Delta (Business, Management & Administration)
- Sigma Tau Delta (English)

Regent has 52 student organizations and 8 academic honor societies.

- To Write Love On Her Arms
- Trial Advocacy Board
- Undergraduate Debate Association
- Virginia Bar Association Law School Council
- What's the Stitch
- Young Americans for Freedom

CHRISTIAN LEADERSHIP TO CHANGE THE WORLD UNIVERSITY



Total Alumni = 23,462

State	Alumni	Percentage
Alabama	199	0.8%
Alaska	40	0.2%
Arizona	184	0.8%
Arkansas	76	0.3%
California	790	3.4%
Colorado	273	1.2%
Connecticut	83	0.4%
Delaware	72	0.3%
District of Columbia	111	0.5%
Florida	895	3.8%
Georgia	670	2.9%
Hawaii	62	0.3%
Idaho	48	0.2%
Illinois	249	1.1%
Indiana	242	1.0%
lowa	49	0.2%
Kansas	108	0.5%
Kentucky	177	0.8%
Louisiana	109	0.5%

Regent Alumni by State

State	Alumni	Percentage
Maine	38	0.2%
Maryland	769	3.3%
Massachusetts	106	0.5%
Michigan	296	1.3%
Minnesota	124	0.5%
Mississippi	81	0.3%
Missouri	237	1.0%
Montana	32	0.1%
Nebraska	47	0.2%
Nevada	57	0.2%
New Hampshire	53	0.2%
New Jersey	236	1.0%
New Mexico	55	0.2%
New York	461	2.0%
North Carolina	1,225	5.2%
North Dakota	11	0.0%
Ohio	429	1.8%
Oklahoma	142	0.6%
Oregon	105	0.4%

State	Alumni	Percentage
Pennsylvania	654	2.8%
Rhode Island	20	0.1%
South Carolina	333	1.4%
South Dakota	21	0.1%
Tennessee	453	1.9%
Texas	897	3.8%
Utah	23	0.1%
Vermont	10	0.0%
Virginia	9,505	40.5%
Washington	243	1.0%
West Virginia	100	0.4%
Wisconsin	102	0.4%
Wyoming	28	0.1%
Armed Forces	64	0.3%
International	1,413	6.0%
Unreported	655	2.8%
Total	23,462	100.0%

Regent Alumni reside in all 50 states and 131 countries

Regent Alumni by Country

Country	Alumni
Afars and the Issas	1
Albania	19
Anguilla	1
Antigua & Barbuda	2
Argentina	6
Australia	13
Austria	4
Bahamas	10
Bangladesh	2
Barbados	3
Belarus	3
Belize	3
Benin	1
Bermuda	11
Bolivia	3
Bosnia- Herzegovina	1
Brazil	24
British Virgin Islands	1
Bulgaria	2
Burkina Faso	1
Cambodia	4
Cameroon	5
Canada	131
Cape Verde	1
Central African Republic	1
Chad	1
Chile	2

Country	Alumni
China	21
Colombia	5
Costa Rica	3
Cote D'ivoire	3
Croatia	3
Cuba	1
Cyprus	3
Czech Republic	2
Denmark	2
Dominican Republic	4
Ecuador	2
Egypt	4
El Salvador	7
Estonia	1
Ethiopia	6
Finland	3
France	6
Germany	35
Ghana	19
Greece	2
Guam	3
Guatemala	11
Guyana	2
Haiti	4
Honduras	5
Hong Kong	9
Hungary	7

Country	Alumni
Iceland	1
India	45
Indonesia	11
Iran	1
Ireland	1
Israel	10
Italy	5
Jamaica	27
Japan	16
Jordan	5
Kenya	23
Latvia	1
Lebanon	2
Lesotho	1
Liberia	2
Lithuania	4
Malawi	3
Malaysia	12
Mali	1
Marshall Islands	1
Mauritius	4
Mexico	17
Mongolia	1
Morocco	2
Mozambique	1
Myanmar	2
Namibia	1

_CHRISTIAN LEADERSHIP TO CHANGE THE WORLD

Country	Alumni
Nepal	1
Netherlands	6
New Zealand	2
Nicaragua	1
Nigeria	46
North Korea	1
Norway	14
Pakistan	1
Panama	3
Paraguay	3
Peru	3
Philippines	24
Poland	9
Portugal	2
Puerto Rico	7
Republic of Georgia	1
Romania	13
Russia	19
Rwanda	3
Singapore	22
Slovakia	1
South Africa	142
South Korea	312
Spain	8
Sri Lanka	2
St. Vincent & the Grenadines	1
Swaziland	1

Country	Alumni
Sweden	3
Switzerland	8
Syrian Arab Republic	1
Taiwan	11
Tajikistan	1
Tanzania	1
Thailand	5
Тодо	4
Trinidad & Tobago	10
Turkey	3
Uganda	6
Ukraine	21
United Arab Emirates	2
United Kingdom	29
Upper Volta	1
Vanuatu	1
Venezuela	4
Viet Nam	4
Virgin Islands	6
Yugoslavia	1
Zambia	7
Zimbabwe	7
International Alumni	1,413

Alumni Represent 131 Countries

CHRISTIAN LEADERSHIP TO CHANGE THE WORLD

Regent Alumni Employers

Alabama Supreme Court Alliance Defending Freedom Amazon American Airlines American Center for Law & Justice (ACLJ) American Family Association American Red Cross AMERIGROUP Corporation AT&T Bank of America Bank of Hampton Roads **Billy Graham Evangelistic Association** Boeing **Booz Allen Hamilton Chesapeake Circuit Courts** Chesapeake Public Schools Christian Broadcasting Network (CBN) Christianity.com City of Virginia Beach CNN **Conoco Phillips Cox Communications Delta Airlines Edward Jones**

Family Research Council FedEx Fidelity Investments Focus on the Family Ford Motor Company **General Electric General Motors** Henrico County Circuit Court IBM InTouch Ministries Lexis-Nexis Lockheed Martin MetLife NBC New York Life insurance Company Newport News Public Schools Norfolk Public Schools Office of Presidential Correspondence Office of the Attorney General **Operation Blessing International** Proctor & Gamble Samaritan's Purse SAS Institute, Inc. Shell Oil Company

State Attorney's Office SunTrust The Inspirational Network (INSP) The Virginian Pilot **Time Warner** U.S. Air Force U.S. Army U.S. Coast Guard U.S. Department of Defense U.S. Department of Health & Human Services U.S. Department of Homeland Security U.S. Department of Justice **U.S.** Department of Social Services **U.S.** Department of Veteran Affairs U.S. Navy **United Airlines** UPS Verizon Virginia Beach Public Schools Walt Disney Wells Fargo World Vision Youth for Christ Youth with a Mission